

TIPS FOR MEDIA ACCOUNT USERS





Obtaining Written Opinions for Free



Obtaining Case Lists



Obtaining E-Mail Notification of Filings

Virtual Press Box using the Docket Activity Report

The Docket Activity Report can be used to provide you with a virtual Press Box of documents filed with the Court for any day, or during any date range, with convenient links to the documents themselves. You can even narrow your search to documents filed in a specific case or category of cases, such as Patent cases. Here's how to do it. (Note that applicable PACER fees apply.)

Suppose you want to obtain a list of the documents filed from May 23rd to May 24th of 2005:

- 1. Log into the Court's CM/ECF system using either your CM/ECF or PACER account.
- 2. Click on **Reports**
- 3. If you have logged in using your CM/ECF account, you may be asked for your PACER information here. Enter it.
- 4. Click on **Docket Activity**
- 5. The Docket Activity Report screen will provide you with a variety of selection criteria (Case number, Office, Case Type, Event Category, Case Flags, etc.). A screen shot attached. Keep the default values for most of the items as they are. Change only the items necessary to narrow the focus to the cases you want. In this example, only the date range needs to be altered.
 - a. To obtain the cases filed on May 23-24, 2005 change the dates to read: "Entered between 5/23/2005 and 5/24/2005"

b. Click **Run Report**.

6. The system will provide you with a list of the documents entered into the system on those dates.

Notes: You can focus your search on a single case (just enter the case number) or a particular case category (select the appropriate Case Category flag). You can select more than one Case Category by holding down the control (ctrl) key when you click on your selections. The Case Category flag codes are:

CAT01	Admiralty	CAT08	Personal Injury
CAT02	Antitrust	CAT09	Administrative (Social Security)
CAT03	Civil Rights	CAT10	Tax
CAT04	Contract	CAT11	Copyright / Trademark
CAT05	Habeas Corpus	CAT12	General Civil
CAT06	Labor Relations	CAT13	Death Penalty
CAT07	Patent		

The time it takes to run the report is dependent upon your selection criteria and the number of users on the system. Experiment with whichever search criteria meet your needs.

🖉 Northern District of Ohio - Microsoft Internet Explorer			_ 8 ×						
File Edit View Favorites Tools Help			.						
😋 Back 🔹 🕥 – 💌 😰 🏠 🔎 Search 🤺 Favorites 📢 Media 🧭 😒 🐨 🖕 🔛 🗧 🔚									
Address 🗃 https://ecf.ohnd.uscourts.gov/cgi-bin/login.pl?760918099207653-L_238_0-1		💌 🄁 Go	Links »						
Answers.com - Com		241 - 142-24							
SECF Civil • Criminal • Query • Reports • Utilities	•	Logout	₽						
Docket Activity Report PUBLIC ACCESS									
Case Only cases to which I am linked									
Office									
Event adr_not answer app_ord									
Entered between 5/24/2005 and 5/25/2005 Summary text Full docket text									
Sort by Case number 🔽 💽									
Run Report Clear									
A Done		🕜 Internet							
🛃 Start 🗍 🙆 🞯 🤍 🖉 Northern District of O		« 🛃 🍡	9:01 AM						

Setting Up E-Mail Notification in CM/ECF

Users can receive e-mail notification of all electronic filings in cases they are interested in by setting the automatic e-mail notification in their user accounts.

- Access the "*Live*" System. Note that the "Live" electronic filing system and the "Training Area" are different systems. Setting your e-mail notification in one system does not set it in the other.)
- Click on "Utilities"



• Click on "Maintain Your Account"

Your Account
Maintain Your Account
View Your Transaction Log
Change Client Code
Change Your PACER Login
Review Billing History tabase

At the "maintain your account screen", by removing the checkmark by "Add Headers to PDF Documents" you can remove the option of document headers appearing on electronically filed documents.

Example Document Header:

Add Headers to PDF Documents

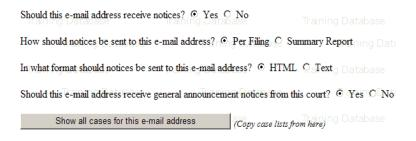
Case 1:09-cv-00049-JG Document 1 Filed 08/06/09 Page 1 of 1

- Click on "Email Information"
- To add a primary and/or secondary e-mail address, click on the appropriate "add new e-mail address" link. Enter your e-mail address in the "configuration options" box.

Email Information for Attorney B		
Registered e-mail addresses		
Primary e-mail address: add new e-mail address	Training D	8
Secondary e-mail addresses:		
add new e-mail address cabase		
Return to Person Information S	Screen Clear	

Configuration options	Training Databa
attyB@aol.com	
i anno Darabase	


• Upon entering an e-mail address in the "configuration options" box, the following screen will appear. Answer the following questions:



To receive notification of activity for other cases, enter the case number in the following format YY-#### (ex. 09-51) in the "add additional cases for noticing" box and click on "find the case". You do not have to be a party in the cases entered in this field.

Case-specific options					
Add additional cases for noticing					
1:09-cv-51 ase					
Add case(s)					
1:09-cv-51)ase					

- Select the type of notice you would like to receive. There are two options:
 - 1) Send notice *per filing* which is the default method. This selection sends notices to you immediately upon filing.



2) Send notice as a summary report which is an alternate method. This selection will send a summary of notices at the end of the day (usually at midnight). If you seek electronic notice in a large number of cases, this selection is the preferred method.

These	e cases will ser	nd notice <i>as a sumn</i>	nary report. <mark>(alternate method</mark>)
	Enter Case Number		

- Click on "Return to Person Information Screen"
- From the Person Information Screen, select "Submit" You will receive a confirmation screen listing the cases and e-mail options you have selected.

Note: Failure to select "Submit" will result in no changes being made. Changes have been made only if you receive confirmation of same.

Cases by Case Category

Did you know that you can obtain a list of civil cases filed in this Court by case category? It's easy. Here's how you do it.

Suppose you wanted to obtain a list of all pending **Insurance** cases.

- 1. Log into the Court's CM/ECF system using either your CM/ECF or PACER account.
- 2. Click on **Reports**
- 3. If you have logged in using your CM/ECF account, you may be asked for your PACER information here. Enter it.
- 4. Click on **Civil Cases** under Civil Reports
- 5. The Civil Cases Report screen will provide you with a variety of selection criteria (Office, Case Type, Nature of Suit, Case Flags, Cause, etc.). A screen shot is on the next page. Keep the default values for most of the items as they are. Change the following to meet your needs:
 - a. Select the desired **Nature of Suit**. In this example, scroll down the Nature of Suit list and highlight **110 (Insurance)**.
 - b. Make sure the **Open Cases** check box is checked.
 - c. Select an appropriate filing data range. For this example I will enter a **Filed** date of "1/1/2000" and a **to** date of "5/19/05".
 - d. Click **Run Report**.
- 6. The system will provide you with a list of the pending Insurance cases.

Notes:

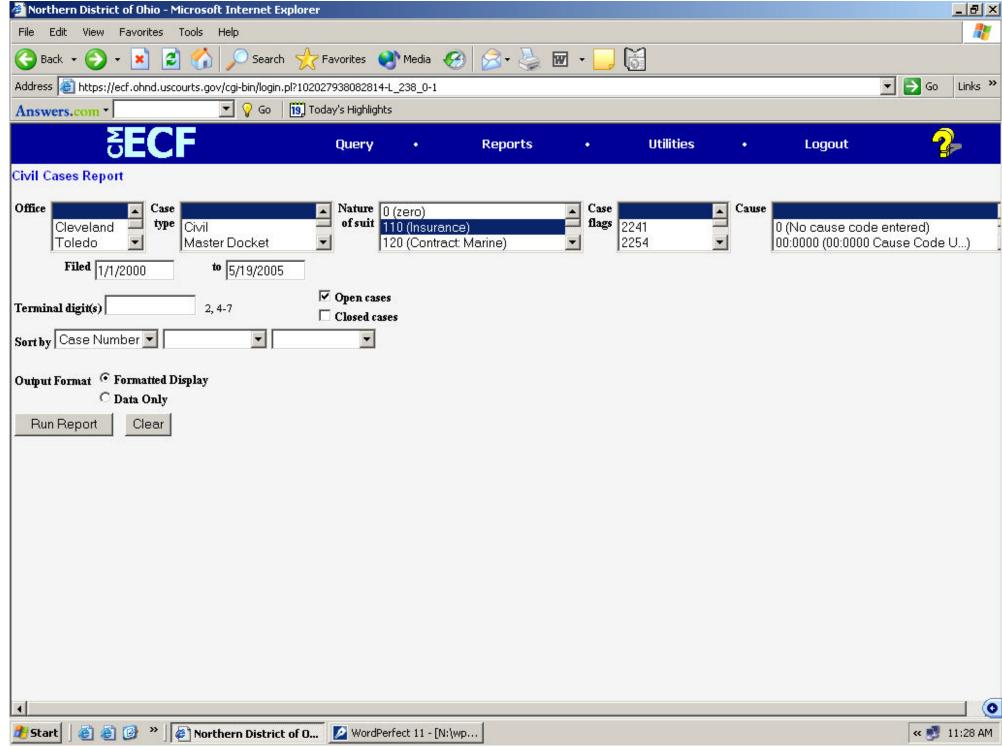
The Nature of Suit codes are taken from the Civil Cover Sheet. You can select more than one Nature of Suit by holding down the control (ctrl) key when you click on your selections.

The **Filed** / **to** dates can be set for any range. The system has most cases going back to the early 1990s.

The system permits you to select **Open Cases** and/or **Closed Cases** by checking the appropriate check box.

The amount of time it takes to run the report is dependent upon a number of factors including your selection criteria and the number of users using the system.

Give it a try.



UNITED STATES DISTRICT COURT NORTHERN DISTRICT OF OHIO

Nature of Suit by Old Local Category				
Category	Nature of Suit	Description		
1Admiralty	120	Marine - contract		
	340	Marine - personal injury		
	345	Marine - product liability		
2Antitrust	410	Antitrust		
3Civil Rights	440	Other Civil Rights		
	441	Voting		
	442	Jobs		
	443	Accommodations		
	444	Welfare		
	445	Americans with Disabilities - Employment		
	446	Americans with Disabilities - Other		
	550	Prisoner - Civil Rights		
	555	Prison Conditions		
4Contract	110	Insurance		
	130	Miller Act		
	190	Other contract actions		
	195	Contract product liability		
	196	Franchise		
5Habeas Corpus	530	Habeas Corpus		
6Labor Relations	710	Fair Labor Standards Act		
	720	Labor/Management Relations Act		
	730	Labor/Management Reporting and Disclosure		
	740	Railway Labor Act		
	790	Other labor litigation		
	791	Employee Retirement Income Security Act		
7Patent	830	Patent		
8Personal Injury	310	Airplane		
	315	Airplane product liability		
	320	Assault, libel and slander		
	330	Federal Employers' liability		
	350	Motor vehicle		
	355	Motor vehicle - product liability		
	360	Other personal injury		
	362	Personal injury - medical malpratice		
365		Personal injury - product liability		
	368	Abestos personal injury - product liability		
9Administrative	860	Social Security		
	861	HIA (42 USC 1395ff.(b)		
	862	Black Lung (30 USC 923)		
1][]		

	863	DIWC (42 USC 405 (g))
	864	SSID Title XVI
	865	RSI (42 USC 405(g))
10Tax	870	Tax Suits
	871	IRS - Third Party Suits
11Unfair Competition	820	Copyright
	840	Trademark
12General Civil	140	Negotiable instruments
	150	Recovery of overpayments & enforcements of judgments
	151	Recovery of overpayments under the Medicare Act
	152	Recovery of defaulted student loans
	153	Recovery of overpayment of veteran's benefits
	160	Stockholders suits
	210	Land Condemnation
	220	Foreclosure
	230	Rent, lease, ejectment
	240	Torts to land
	245	Tort - product liability
	290	Other real property actions
	370	Other Fraud
	371	Truth in Lending
	380	Other personal property damage
	385	Property damage - product liability
	400	State re-apportionment
	422	Bankruptcy Appeals Rule 801
	423	Withdrawal
	430	Banks and Banking
	450	Interstate Commerce
	460	Deportation
	470	Racketeer influenced and Corrupt Organizations
	480	Consumer Credit
	490	Cable/Satellite TV
	510	Vacate sentence (2255)
	540	Mandamus and other
	610	Agriculture Acts
	620	Food and Drug Acts
	625	Drug related seizure of property
	630	Liquor Laws
	640	Railroad and trucks
	650	Airline regulations
	660	Occupational safety/health
	690	Other forfeiture and penalty suits
	810	Selective Service
	850	Securities, Commodities, Exchange
I		

	875	Customer Challenge
	890	Other Statutory Actions
	891	Agricultural Acts
	892	Economic Stabilization Act
	893	Environmental Matters
	894	Energy Allocation Act
	895	Freedom of Information Act of 1974
	900	Appeal of Fee Determination Under Equal Access to Justice
	910	Domestic relations
	920	Insanity
	930	Probate
	940	Substitute trustee
	950	Constitutionality of state statutes
13Habeas Death Penalty	535	Death Penalty - Habeas Corpus
Non Assigned	990	Other
	992	Local Appeal
	999	Miscellaneous

United States District Court Northern District of Ohio Obtaining Written Opinions

You can easily obtain a listing of written opinions issued by the Court after April 16, 2005, as well as copies of the documents themselves, for free. Here's how.

- 1. Log into the Court's CM/ECF system using either your CM/ECF or PACER account.
- 2. Click on **Reports**
- 3. If you have logged in using your CM/ECF account, you may be asked for your PACER information here. Enter it.
- 4. Click on Written Opinions under Civil and Criminal Reports
- 5. The Written Opinions Report screen will provide you with a variety of selection criteria to help you fine tune your search including: Case Number, Name, Office, Nature of Suit, Case Type, Cause, Case Flags, etc.). A screen shot is on the next page. Keep the default values for most of the items as they are. Change only those values that will help you meet your needs.

In the following example, we will search for all Written Opinions entered from 5/13/2005 to 5/19/2005

a. Select an appropriate filing data range. Enter a **Filed** date of "5/9/2000" and a **to** date of "5/13/05".

c. Click **Run Report**.

6. The system will provide you with a list Written Opinions that meet the selection criteria.

Notes:

Written Opinions are defined by the Judicial Conference as as "any document issued by a judge of the court sitting in that capacity that sets forth a reasoned explanation for a court's decision." The responsibility for determining which documents meet this definition rests with the authoring judge

The Nature of Suit codes are taken from the Civil Cover Sheet. You can select more than one Nature of Suit by holding down the control (ctrl) key when you click on your selections.

The **Filed** / **to** dates can be set for any range, but the system only identifies Written Opinions issued April 16, 2005 and later.

While access to Written Opinions is now free, PACER fees still apply for other documents.

🚰 Northern District of Ohio - Microsoft I	internet Explorer							_ 8 ×
File Edit View Favorites Tools He	elp							A.
🚱 Back 👻 🕥 🖌 🗾 🛃 🏠 🍃	🔎 Search ☆	Favorites 🛛 😢 Medi	a 🚱 🔗 🧯 🕻	w - 🔜 🗋				
Address 🙋 https://ecf.ohnd.uscourts.gov/c	:gi-bin/login.pl?2009	98753595495-L_238_0)-1					💌 🄁 Go 🛛 Links 🎇
Answers.com •	🖓 Go 🛛 🛐 To	day's Highlights						
SECF		Query •	Reports	•	Utilities	•	Logout	2
Written Opinions Report								
Case Number								
Last Name	First Name		Middle Nan	ne				
Office	Nature of							
Cleveland	Suit 0	(zero) 10 (Insurance)						
Case Type	📕 Cause 📕	ro (mouranee)						
Civil		(No cause code e 0:0000 (00:0000 Ca	entered)					
Case Flags 2241 2254								
Filed between 5/9/2005 and 5/13/2		mary text docket text						
Sort by Case Number 💌								
Run Report Clear								
								0
🏄 Start 🛛 🙆 🍘 🥙 🖌 🚺 WordPer	rfect 11 - [S:\EC	🖉 Northern Dist	rict of O					« 🛃 2:14 PM